

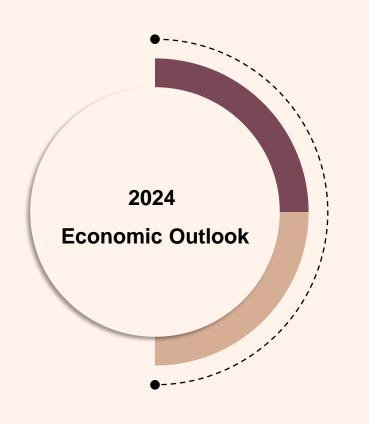
## JPMorgan Investors Engagement

# Navigating Malaysia's Economic Landscape in 2024

Lee Heng Guie
Executive Director
8 March 2024







1

**Global Growth Remains Moderate and Uneven** 

2

Malaysia Still Growing Amid Cross-Current Headwinds and Tailwinds



## Five Considerations for the World Economy in 2024

## 2024 Will Be A Year of Reckoning

- 1. Can the US economy continue to be on a soft landing?
- 2. The Fed's hiking cycle is over; slowly normalising policy rates in 2Q-3Q.
- 3. A bumpy road ahead for China property woes and deflation risk.
- 4. Renewed strength in energy and commodity prices.
- 5. Geopolitical risks elevated trade tensions with China, the on-going Russia-Ukraine war and conflict in the Middle-East.

## Still slow and uneven global growth in 2024



#### Risks to global growth are broadly balanced

#### Receding hard landing risk

- Growth for 2024–2025 still below the historical (2000–19) average of 3.8%
- Elevated interest rates, a withdrawal of fiscal support amid high debt weighing on economic activity, and low underlying productivity growth.
- Inflation is falling faster than expected in most regions.

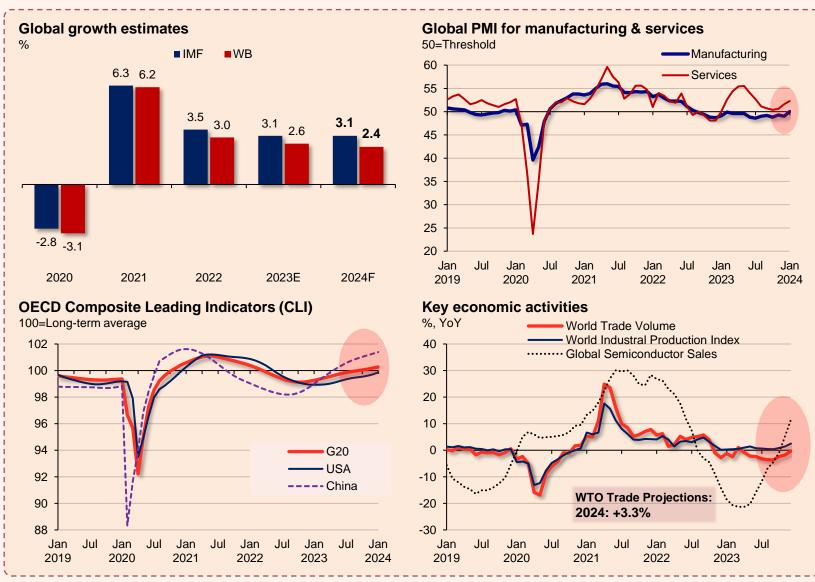
#### Downside risks to the global growth

- Renewed commodity price spikes from geopolitical shocks, including a wider scale of military conflict in Israel-Hamas, continued attacks in the Red Sea—and supply disruptions - persistent underlying inflation and global supply chain disruptions.
- Deepening property sector woes in China.
- · Climate change impact.

Source: International Monetary Fund (IMF);



## **Current and forward indicators in positive direction**



#### **Key indicators bottoming out**

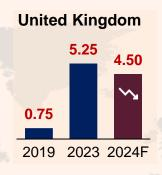
- Global manufacturing PMI returned to 50-pt after 16 consecutive months below the threshold, signalling an improvement amid persistent challenges in the manufacturing sector.
- OECD composite leading indicators continued its upward trajectory.
- Global semiconductor sales have bottomed out and registered positive growth since Nov 2023.
- Despite some positive indications, world trade volume contracted for the ninth consecutive month in Dec 2023, indicating a cautious outlook for global demand recovery.

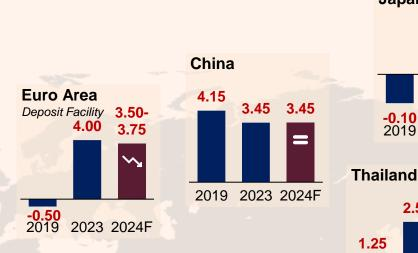
Source: International Monetary Fund (IMF); World Bank (WB); S&P Global; Organisation for Economic Co-operation and Development (OECD); CPB Netherlands; Semiconductor Industry Association

## Global monetary policy tracker

Policy rate (%, end-period)



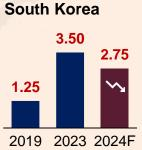


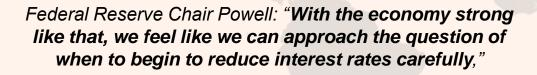


India

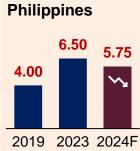
















Source: Various officials



## Six Considerations for the Malaysian Economy in 2024 and beyond

- 1. Levers of change will enhance economic and investment prospects.

  (MADANI Economy Framework, New Industrial Master Plan (NIMP) 2030, National Energy Transition Roadmap (NETR), Mid-Term Review of 12th Malaysia Plan (MTR 12MP) 2021-2025)
- 2. Exports recovery from a drag to positive driver.
- 3. Gradual approach and proper sequencing of reforms.
- 4. Inflation risk may reaccelerate.
- 5. But, interest rate on hold at 3.00%.
- 6. The Ringgit is undervalued.

## Issues and challenges hindering Malaysia's growth path



**Economic complexity** 

Improved marginally



**Labour productivity** 

Stagnated



**Talent** 

Shortage and skills mismatch



Product & market diversification

Improved marginally



**Ease of doing business** 

Need to improve



**Private investment** 

FDI hampering; DDI decreasing



Fiscal space

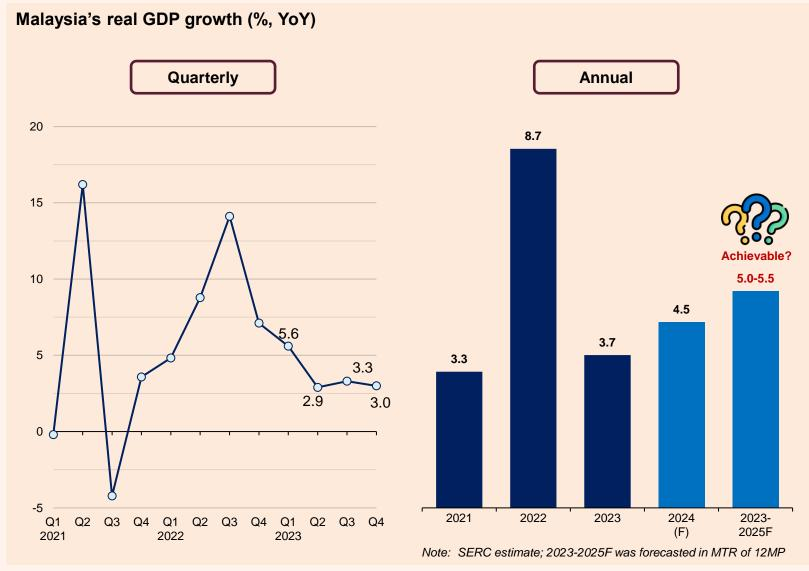
Limited



**Demographic trend** 

Aged society

## The Malaysian economy is on course, but downside risks remain



#### Drivers of economic growth in 2024

#### Positive expansion in all sectors

- Broad-based growth, led by the services sector as intermediate and final services groups, is anticipated to rise further, driven by domestic consumption and improved export activities.
- Recovery in the manufacturing sector, thanks to a gradual recovery in exports of electronics and electrical products.
- Improved growth in the agriculture sector and a turnaround in the mining sector.
- All subsectors of the construction sector will expand.

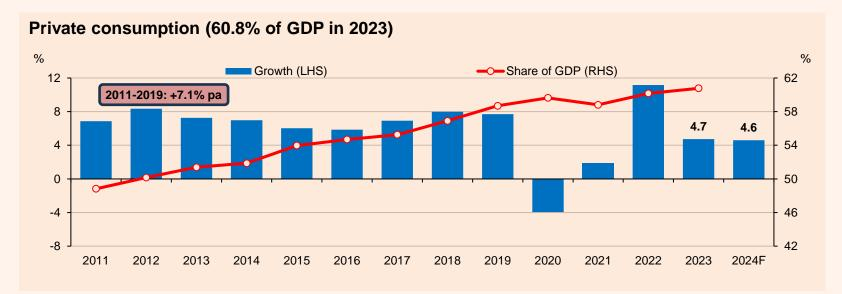
#### Can domestic demand continue to hold?

- Private sector expenditure and improving global demand.
- Implementing various business policies and blueprints is expected to provide a conducive business and investment environment.
- Private consumption supported by steady labour market conditions amid subsidy rationalisation and cost of living pressures.

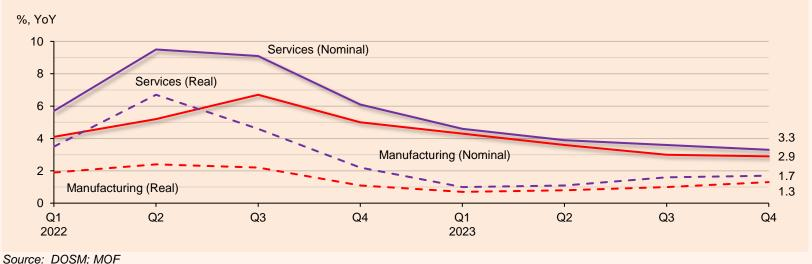
Source: Department of Statistics Malaysia (DOSM); Ministry of Finance (MOF)



## **Consumers more cautious with discretionary spending**







111

#### **Supporting factors**

- Stable labour market conditions (Jobless rate: 3.3% dat end-2024).
- · Improved income growth.
- Sumbangan Tunai Rahmah (RM10.0 billion for almost 9 million recipients).
- Special cash incentives of RM2,000 for 1.7 million civil servants and RM1,000 for 971,000 pensioners.

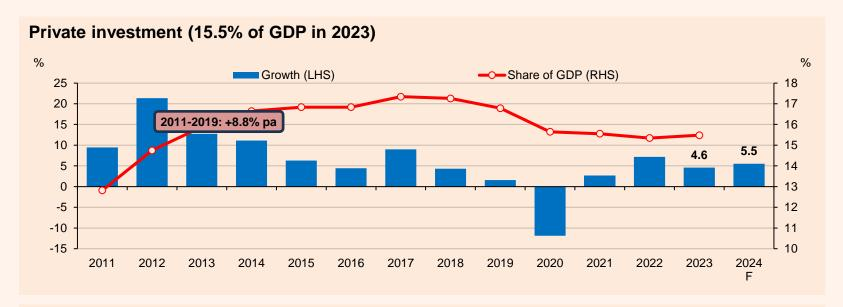


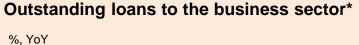
#### **Dampening factors**

- · Increasing cost of living and inflation risk.
- Service tax scope expanded (includes logistic, brokerage, underwriting and karaoke services) with rate increase to 8% from 6% (excluding food and beverages, telecommunication services, parking and logistic services).
- 10% tax for online shopping on Low Value Goods (LVG) < RM500 from overseas.</li>
- Targeted subsidy rationalisation in phases, e.g. diesel.
- High-Value Goods tax of 5% to 10%, starting 1 May 2024.



## Navigating private investment with increasing costs pressure







111

#### **Supporting factors**

- Improved business sentiments on clearer deconomic policy direction.
- Realisation of approved investments, mainly in the electronics and electrical products, transport equipment, and information and communications subsectors.
- New Industrial Master Plan (NIMP) 2030, National Energy Transition Roadmap (NETR) and the Mid-Term Review of the 12th Malaysia Plan (2021-2025).



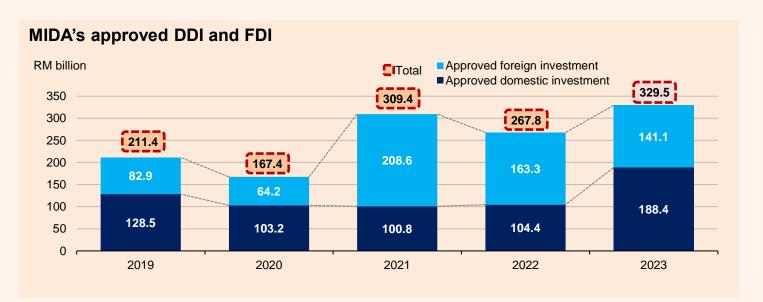
#### **Dampening factors**

- · Continued weak global economic growth.
- Concerns about business costs pressure; ESG compliance and climate change-induced disruptions.
- Targeted subsidy rationalisation in phases, e.g. diesel, petrol, cooking oil, etc.
- Weak Ringgit caused higher imported value of machinery and equipment.

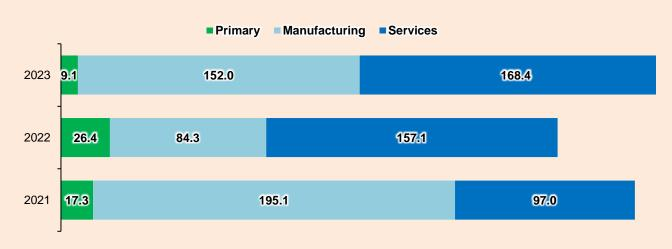


Source: DOSM; MOF

## **Catalysts to private investment**



#### MIDA's approved Investment by major sector



Source: Malaysian Investment Development Authority (MIDA)

#### Some notable approved investment projects



US\$8 billion for up to 10GW of renewable energy projects



RM2 billion in the next 7 years on stateof-the-art facility



Setting up a vast network of fast-charging and regular-charging stations; establish its state-of-theart head office and service center; and experience centers



Amazon Web Services (AWS) RM25.5 billion (USD6 billion) by 2037 to open a Cloud Computing Infrastructure

Potential investment

of up to RM9.6 billion

to expand

manufacturing

operations



US\$7 billion
expansion for its chip
assembly and testing
factory.



To build the world's largest 200mm SiC (silicon carbide)
Power Fab and invest additionally up to €5 billion over the next 5 years



Partnering with xFusion partner to invest RM1.7 billion to open new facility



Invest RM1.62 billion to open semiconductor backend

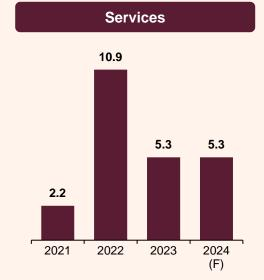
Elna PCB Deepens Root In Penang With RM1 Billion Expansion Plan

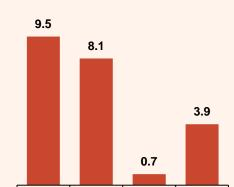
Sillion Expension Field



## All economic sectors to register positive growth in 2024

#### Real GDP growth by sector (%)

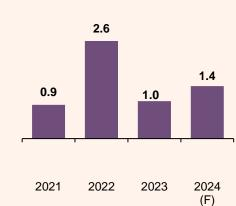




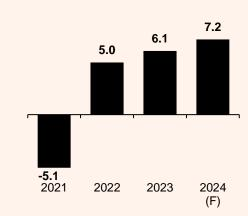
Manufacturing



**Agriculture** 



**Mining and Quarrying** 



Construction

- Domestic consumption supports retailing, restaurants, accommodation and communication segments
- Higher trade-related activities help the wholesale trade, transport and storage subsectors
- Recovering external demand helps export-oriented industries, particularly E&E products

2022

2021

2023

2024

- Favourable domestic-oriented industries, backed by higher output in transport equipment and construction-related segments, in line with continued growth in consumption and investment
- Higher production of crude palm oil (CPO), other agriculture and livestock
- CPO production supported by minimal impact expected from the El Nino, better labour supply, increased matured areas and higher oil extraction rate.

**CPO price: RM4,000/tonne in 2024** (RM3,810/tonne in 2023)

- Recovery in production of natural gas from new and existing gas fields, and crude oil and condensates
- Anticipation of higher demand on positive global outlook.

Brent crude oil price: US\$85/barrel in 2024 (US\$83/barrel in 2023)

- Expansion across all subsectors
- Strategic infrastructure and utilities projects

Source: DOSM; MOF



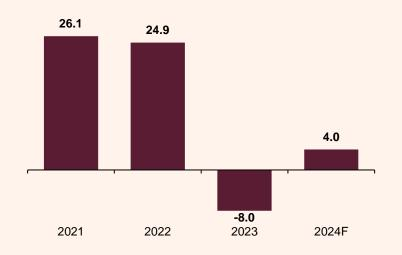
## Exports recovery; inflationary risk; solid job market

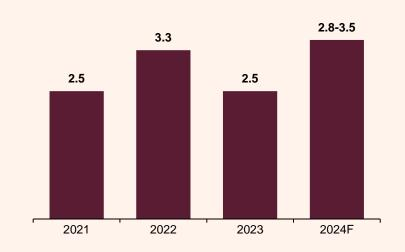


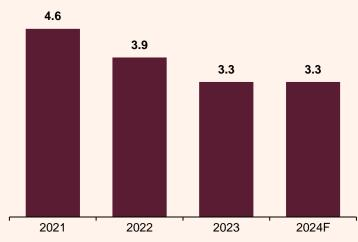












- Anticipate better performance in global trade and improved prospects in the commodity sector
- The trade expansion effects from RCEP and CPTPP
- Steady demand for semiconductor and upcycle trend in E&E
- Higher demand for petroleum products, chemicals and chemical products, manufactures of metal, palm oil and mining goods

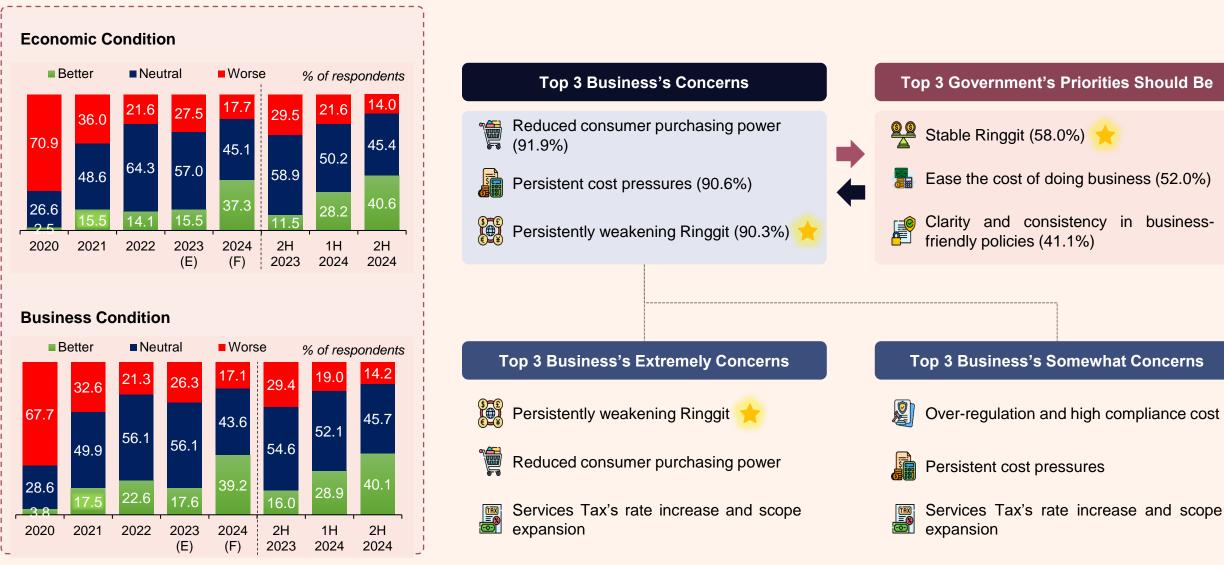
- Both headline and core inflation have moderated, mainly due to easing cost pressures
- · Gradual shift towards a targeted subsidy mechanism
- The Government's intention to review price controls and subsidies in 2024 will affect the outlook for inflation and demand conditions
- Risks come from fluctuation in exchange rates and supply-related factors, such as global commodity prices, geopolitical uncertainties, and climatic conditions

- Stable domestic and external economy
- More demand-driven skill training programmes
- More conducive working environment for women
- Expanding social protection coverage to all workers

Source: DOSM; MOF



### **ACCCIM M-BECS: What are the concerns for businesses**

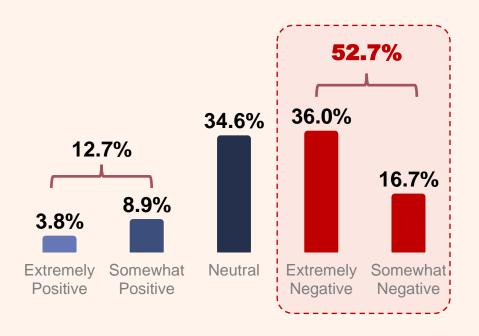


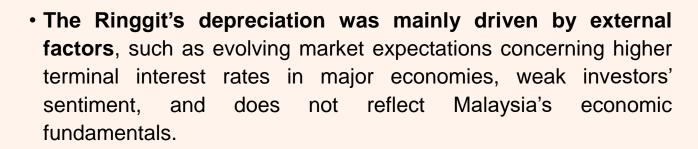
Note: E=Estimates; F=Forecast

This is taken from the Associated Chinese Chamber of Commerce and Industry of Malaysia (ACCCIM) Malaysia's Business and Economic Conditions (MBECS) 2H 2023 & 1H 2024F. This survey was conducted between 6 November 2023 and 5 January 2024, covering 684 respondents.

#### ACCCIM M-BECS: The Ringgit's depreciation has significant spillover effects on the Malaysian economy.







 While Bank Negara Malaysia conducts FX operations to stem excessive volatility and ensure orderly market conditions, the Government has to address the structural weaknesses through reforms to enhance economic and financial resilience.

- Bear with higher costs and suffer margin squeeze
- 52.6%

Increase selling price



47.7%



and liabilities

Strengthen the current account surplus and reserves accumulation

Rebuild the strength of the fiscal balance sheet; containing debt

Renegotiating with suppliers





Improving the economy through higher quality investment

Sourcing from cheaper inputs, including domestic materials

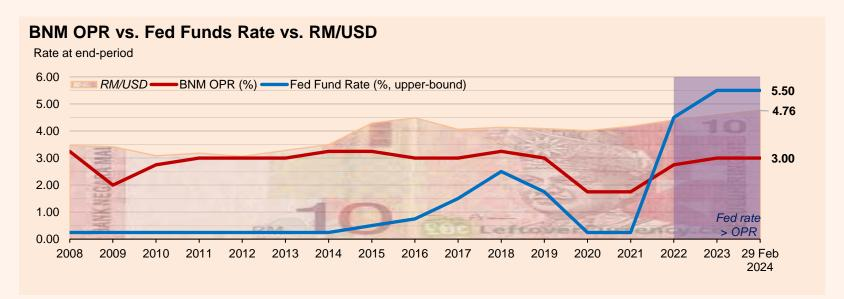


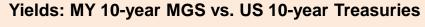
Ensuring stable prices and better corporate earnings to attract inflows of investible funds.

This is taken from the Associated Chinese Chamber of Commerce and Industry of Malaysia (ACCCIM) Malaysia's Business and Economic Conditions (MBECS) 2023H2.



## BNM's OPR to hold steady at 3.00% in 1H 2024; the Ringgit is undervalued





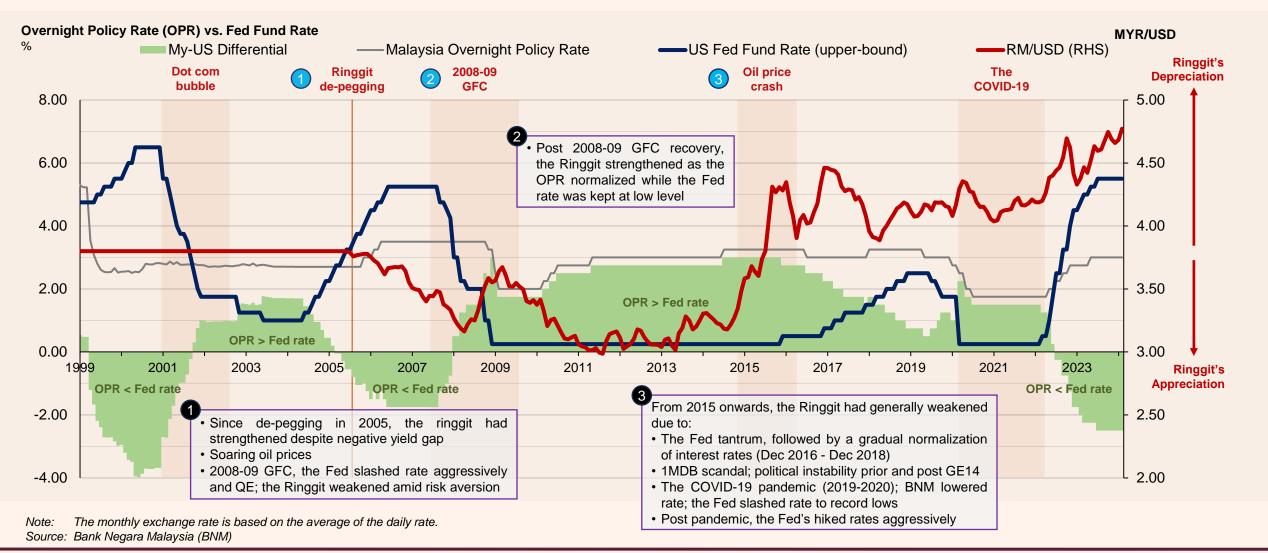


OPR set to stay put at 3.00%

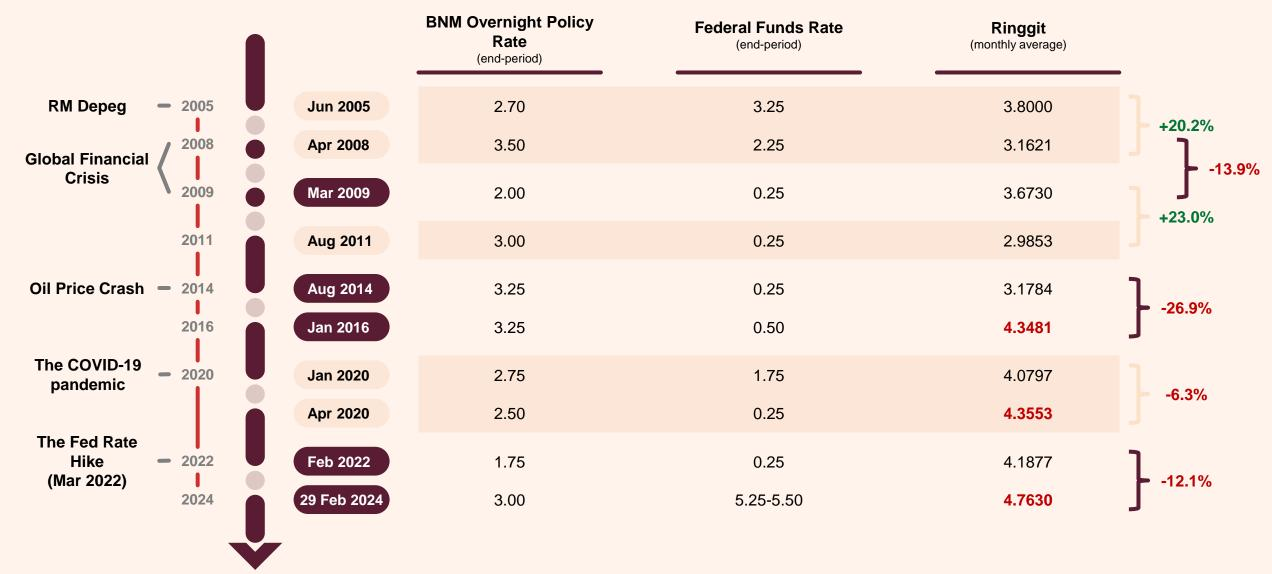
- Growth support remains the policy priority.
- Subsidy rationalisation-induced inflation will restrain demand.
- MY-US interest rate differentials would cap the Ringgit's appreciation against the US dollar.
- BOJ's abandonment of a negative interest rate policy could induce financial volatility.
- RM/USD scenarios:
  - Scenario 1: No cut in the Fed funds rate (1H 2024): RM4.75
- Scenario 2:
   Cut in the Fed funds rate (2H 2024): RM4.50



## Since 2005, the Ringgit had depreciated by an average of 1.0% pa against the US dollar (appreciated in eight years: 2006, 2007, 2008, 2010, 2011, 2018, 2021)



## The ringgit's performance since de-pegging in 2005



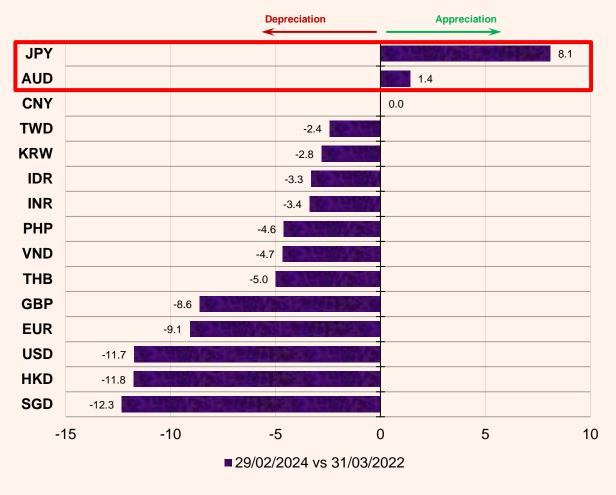
Note: The monthly exchange rate is based on the average of the daily rate.

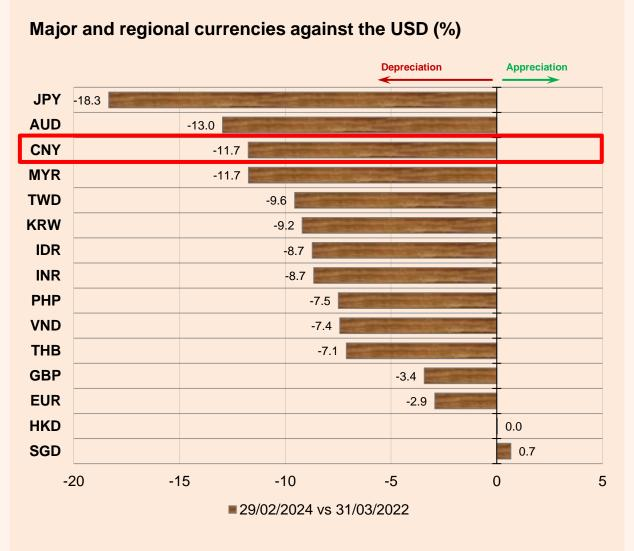
Source: Bank Negara Malaysia (BNM)



## The ringgit's movement since the Fed's Rate hike cycle starting in March 2022

#### The Ringgit against major and regional currencies (%)





Note: For currency other than Ringgit against USD, cross rate applied.

Source: Bank Negara Malaysia (BNM)

## The ringgit is massively undervalued



Have our fundamentals deteriorated?

#### Malaysia



#### Positive:

- Economic growth prospects Growing, albeit downside risks
- Budget deficit Reducing
- Monetary policy OPR held steady
- Banking system Strongly capitalised
- Capital market Deep and diversified
- Approved MIDA investment High levels



#### **Negative:**

- Inflation outlook Rising
- BOP current account surplus Decreasing
- · Higher repatriation of profits and dividends by FDI
- FG debt and liabilities Rising



#### **Neutral to negative:**

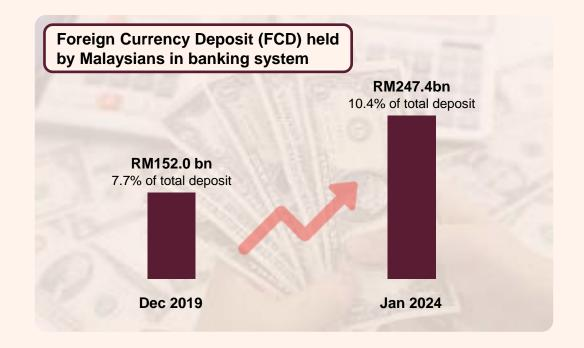
- FDI flows Uneven
- Portfolio flows in equity and debt Net selling of equities; lower debt inflows; domestic residents investing abroad

#### **External sources**



#### **Negative:**

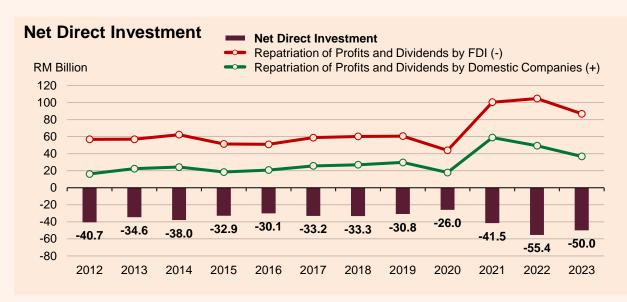
- US interest rate to stay high and for longer
- Wide interest rate differential; better return on investment
- Market concerns and investors' sentiment

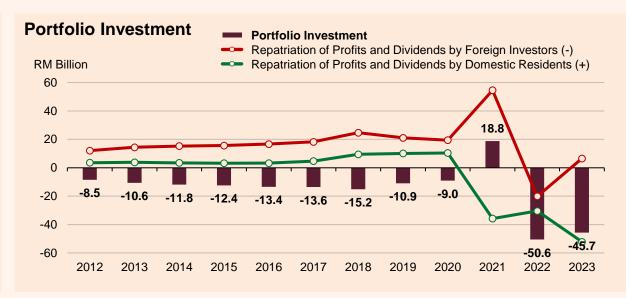


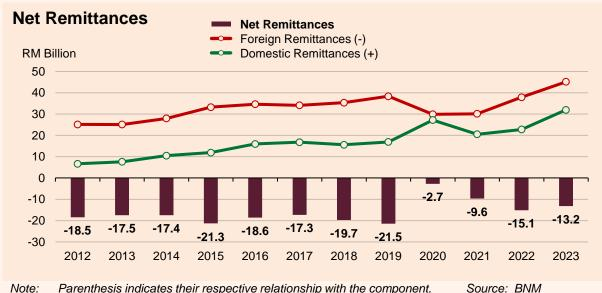
<u>Ф</u>

**Socio-Economic Research Centre** 

## Components of primary income outflows accelerate



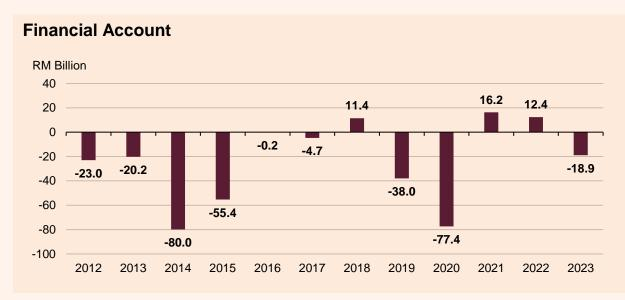


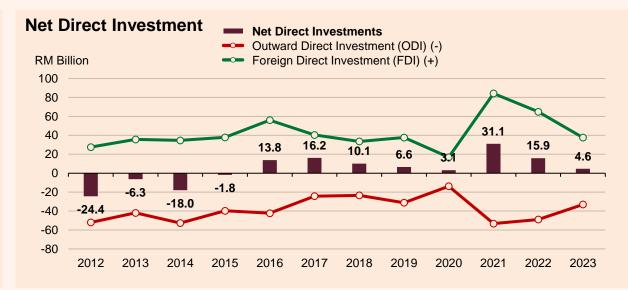


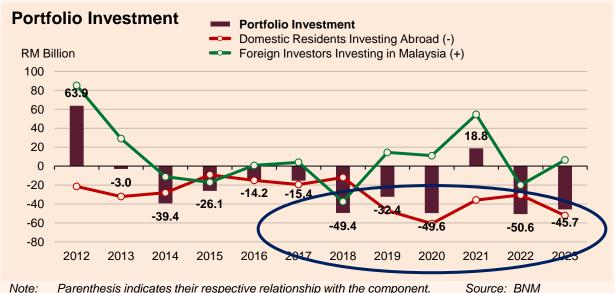
#### Outflows from DFI and portfolio as well as foreign workers' remittances

- Influx of FDI led to rising obligations to pay investment income owed to foreign investors as they repatriated interest, profits and dividends earned to their parent companies (an outflow of RM66.1 billion per year). But some earnings will be retained and reinvested.
- Offset RM28.9 billion of profits and dividends repatriated back to home by the Malaysian companies investing abroad.
- Foreign repatriation of dividends and profits earned on portfolio investment in domestic equities, investible funds and bonds amounting to RM16.5 billion per year.
- Economic, Investment and earnings prospects, economic fundamentals, policy responses and confidence.

## Looking behind two components of the financial account







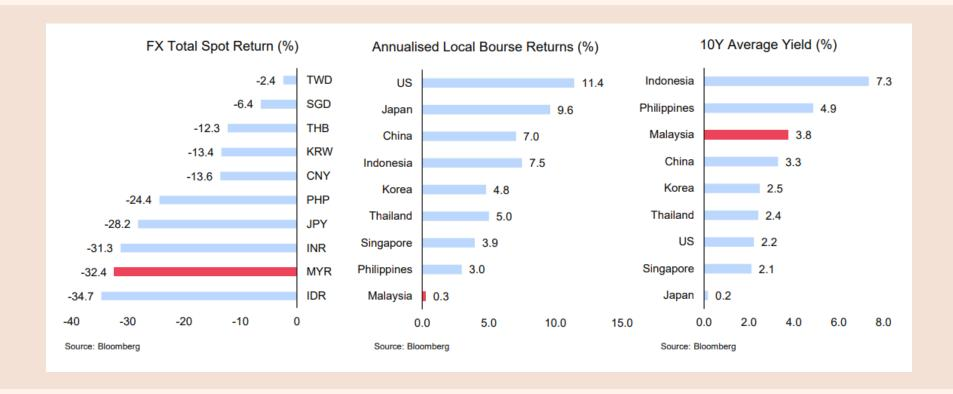
#### Domestic residents have piled up investment abroad

- Malaysia's outward investment abroad have increased substantially to RM38.1 billion per year in 2012-2023 from RM19.5 billion per year in 1999-2010.
- Post the COVID-19 pandemic crisis, which saw Malaysian corporates increased their investment abroad to an average of RM45.0 billion per year in 2021-2023 from RM13.8 billion in 2020.
- After printing net inflows of RM18.8 billion in 2021, portfolio investment in equities and bonds saw net outflows of RM45.7 billion in 2023 and RM50.6 billion in 2022.
- Domestic residents' portfolio outflows were larger at RM30.3 billion per year in 2012-2013. Foreign portfolio investment recorded net inflows of averaging RM10.0 billion per year for the same period.

### **Returns on MYR Assets over 10-Year Period**

#### **The Ringgit Conundrum**

- Will the Ringgit reverse its depreciation trend against the US dollar?
- Relative interest rate and inflation; exports performance;
   balance of payments
- Budget deficit and debt sustainability
- Political stability; market sentiment
- Structural reforms key to supporting the economy and ringgit





## **THANK YOU**

Address: 6th Floor, Wisma Chinese Chamber,

258, Jalan Ampang,

50450 Kuala Lumpur, Malaysia.

Tel : 603 - 4260 3116 / 3119

Email : serc@acccimserc.com

Website: https://www.acccimserc.com

For our website:



For our LinkedIn:



